Are emerging markets the next frontier in fixed income?



Claudia Calich and Charles de Quinsonas February 2023

After another difficult year for emerging market (EM) bonds in 2022, with the asset class facing headwinds on numerous fronts, we believe easing inflation and a modest upturn in global growth should provide a more supportive backdrop in 2023.

A more supportive macro backdrop

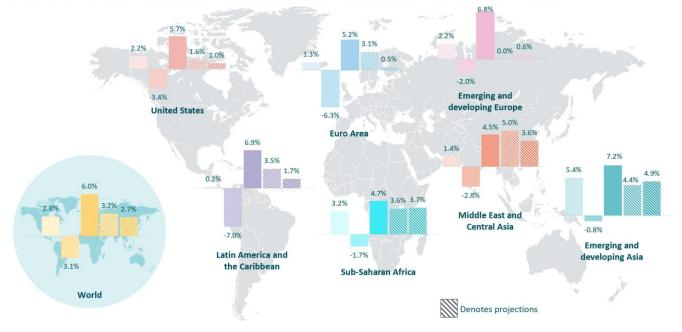
Inflation appears to have peaked in many regions and we would expect pressures to further ease due to a combination of base effects, tighter monetary conditions and lower food and energy prices. Fundamentals remain generally robust at both a corporate and a sovereign level, while the re-opening of the Chinese economy should prove supportive for global growth. The International Monetary Fund (IMF) recently upgraded its growth outlook, with EM regions seeing a relative improvement in growth prospects versus developed market (DM) economies. (Figure 1).

We also think EM bonds look compelling from a valuation perspective, with the asset class offering an elevated real yield which compares favourably with other segments of the fixed income market. While further volatility is to be expected in the near-term, it is worth noting that EM bonds have historically delivered high subsequent returns when yields have been around current levels.

Figure 1. Global growth picture

Past performance is not a guide to future performance.

Overview of the World Economic Outlook Projections (YoY) 2019 – 2023



Source: M&G Bloomberg Deutsche Bank 5 January 2023. Order of bars for each group indicates (left to right): 2019, 2020 and 2021 actual, 2022 and 2023 projections.

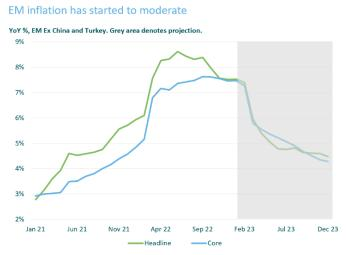
Inflation trending lower

Overall, we think the macro backdrop looks favourable for emerging market bonds. The global economy is expected to grow at a pace that is neither too hot nor too cold, while the central bank hiking cycle appears to be in its final stages. This is especially the case in many EM countries where central banks were generally ahead of the curve, with some starting to hike as early as 2021.

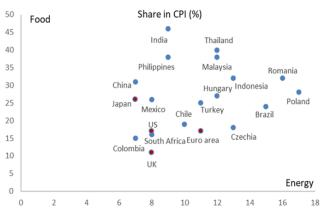
Perhaps most importantly, inflation has started to moderate, and this trend is expected to continue in 2023. The recent fall in food and energy prices will be a key driver here, especially in many EM countries where food makes up a large component of the inflation basket (see Figure 2). Base effects and tighter monetary conditions (which typically works with a lag of 12-18 months) should also help to drive inflation lower, providing a welcome tailwind to EM bond markets.

Figure 2. Inflation moderating across emerging markets

Past performance is not a guide to future performance.







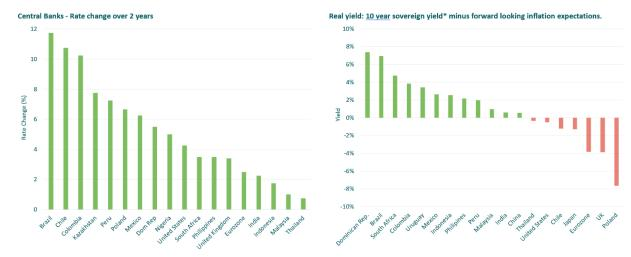
Source: JP Morgan. January 2023.

Real yields remain elevated

From a valuation perspective, we think EM bonds look attractive. Real yields remain elevated in most EM countries and compare favourably with DM yields, which in many cases are still in negative territory (see Figure 3). As inflation moderates and central banks start to slow the pace of their rate hikes, we think current yields could look especially appealing – we currently favour local currency bonds as best-placed to capture this trend.

In hard currency markets, we generally favour high yield (HY) over investment grade names, primarily on valuation grounds. While defaults are expected to rise quite sharply in the HY EM space, we believe these are likely to be concentrated in specific areas, such as Chinese property, Russia and other distressed areas. In contrast, we think fundamentals look much more solid in other regions, such as Latin America and the Middle East. It is therefore important to be selective and to ensure a detailed credit analysis, although for investors who do their homework, we believe that significant value can be found within the HY segment.

Figure 3. EM real yields remain elevated vs DM



Past performance is not a guide to future performance

Source: Bloomberg, 11 January 2023. *10 year bonds or closest available maturity.

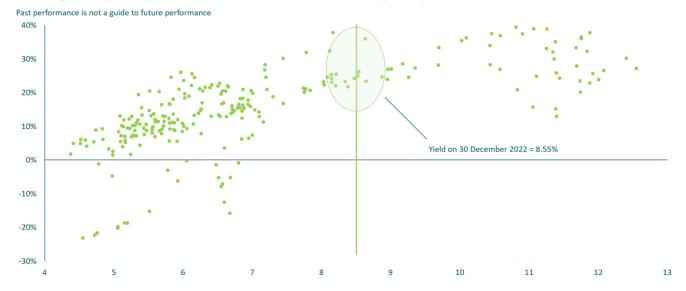
Headwinds expected to ease in 2023

With many of the headwinds facing EM bond markets expected to ease in 2023 we maintain a positive outlook for the asset class. An environment of modest economic growth – helped by the recent re-opening of the Chinese economy – and cooling inflation should provide a more supportive backdrop going forward. We also think EM bonds look attractive from a valuation perspective, offering elevated real yields that compare very favourably to many DM bond markets. On a medium term view, it is worth noting that EM bonds have historically delivered strong subsequent returns (over the following 24 months) when yields have been around current levels (Figure 4).

Figure 4. At current level of yields, subsequent returns have historically been high

Past performance is not a guide to future performance

Starting yield (x-axis) vs subsequent 24 months returns (y-axis) for the JPM EMBI Index since 1999



Source: M&G, 30 December 2022, JP Morgan EMBI returns from 31/12/1999.

Investments in bonds are affected by interest rates, inflation and credit ratings. It is possible that bond issuers will not pay interest or return the capital. All of these events can reduce the value of bonds held by the portfolio. High yield bonds usually carry greater risk that the bond issuers may not be able to pay interest or return the capital.

Investing in emerging markets involves a greater risk of loss due to greater political, tax, economic, foreign exchange, liquidity and regulatory risks, among other factors. There may be difficulties in buying, selling, safekeeping or valuing investments in such countries.

The value of investments will fluctuate, which will cause prices to fall as well as rise and you may not get back the original amount you invested. Past performance is not a guide to future performance. The views expressed in this document should not be taken as a recommendation, advice or forecast.



For Investment Professionals, Institutional Investors and Professional Investors only. Not for onward distribution. No other persons should rely on any information contained within. This document reflects M&G's present opinions reflecting current market conditions. They are subject to change without notice and involve a number of assumptions which may not prove valid. The distribution of this guide does not constitute an offer of, or solicitation for, a purchase or sale of any investment product or class of investment products, or to provide discretionary investment management services. These materials are not, and under no circumstances are to be construed as, an advertisement or a public offering of any securities or a solicitation of any offer to buy securities. It has been written for informational and educational purposes only and should not be considered as investment advice, a forecast or guarantee of future results, or as a recommendation of any security, strategy or investment product. Reference in this document to individual companies is included solely for the purpose of illustration and should not be construed as a recommendation to buy or sell the same. Information is derived from proprietary and non-proprietary sources which have not been independently verified for accuracy or completeness. While M&G Investments believes the information to be accurate and reliable, we do not claim or have responsibility for its completeness, accuracy, or reliability. Statements of future expectations, estimates, projections, and other forward-looking statements are based on available information and management's view as of the time of these statements. Accordingly, such statements are inherently speculative as they are based on assumptions which may involve known and unknown risks and uncertainties. Actual results, performance or events may differ materially from those expressed or implied in such statements. All forms of investments carry risks. Such investments may not be suitable for everyone. United States: M&G Investment Management Limited is registered as an investment adviser with the Securities and Exchange Commission of the United States of America under US laws, which differ from UK and FCA laws. Canada: Upon receipt of these materials, each Canadian recipient will be deemed to have represented to M&G Investment Management Limited, that the investor is a 'permitted client' as such term is defined in National Instrument 31-103 Registration Requirements, Exemptions and Ongoing Registrant Obligations. Singapore: For Institutional Investors and Accredited Investors only In Singapore, this financial promotion is issued by M&G Real Estate Asia Pte. Ltd. (Co. Reg. No. 200610218G) and/or M&G Investments (Singapore) Pte. Ltd. (Co. Reg. No. 201131425R), both regulated by the Monetary Authority of Singapore. Hong Kong: For Professional Investors only. In Hong Kong, this financial promotion is issued by M&G Investments (Hong Kong) Limited. Office: Unit 1002, LHT Tower, 31 Queen's Road Central, Central, Hong Kong. South Korea: For Qualified Professional Investors. Taiwan : Nothing herein shall constitute an offer to sell or provide, or recommendation of, any financial products or services. Japan: M&G Investments Japan Co., Ltd., Investment Management Business Operator, Investment Advisory and Agency Business Operator, Type II Financial Instruments Business Operator, Director-General of the Kanto Local Finance Bureau (Kinsho) No. 2942, Membership to Associations: Japan Investment Advisers Association, Type II Financial Instruments Firms Association. This document is provided to you for the purpose of providing information with respect to investment management by Company's offshore group affiliates and neither provided for the purpose of solicitation of any securities nor intended for such solicitation of any securities. Pursuant to such the registrations above, the Company may: (1) provide agency and intermediary services for clients to enter into a discretionary investment management agreement or investment advisory agreement with any of the Offshore Group Affiliates; (2) directly enter into a discretionary investment management agreement with clients; or (3) solicit clients for investment into offshore collective investment scheme(s) managed by the Offshore Group Affiliate. Please refer to materials separately provided to you for specific risks and any fees relating to the discretionary investment management agreement and the investment into the offshore collective investment scheme(s). The Company will not charge any fees to clients with respect to '(1) and '(3) above. M&G Investments is a direct subsidiary of M&G plc, a company incorporated in the United Kingdom. M&G plc and its affiliated companies are not affiliated in any manner with Prudential Financial, Inc, a company whose principal place of business is in the United States of America or Prudential Plc, an international group incorporated in the United Kingdom. This financial promotion is issued by M&G Luxembourg S.A. in the EU and M&G Investment Management Limited elsewhere (unless otherwise stated). The registered office of M&G Luxembourg S.A. is 16, boulevard Royal, L-2449, Luxembourg. M&G Investment Management Limited is registered in England and Wales under number 936683, registered office 10 Fenchurch Avenue, London EC3M 5AG. M&G Investment Management Limited is authorised and regulated by the Financial Conduct Authority.

FEB 23/ 909302_ GLOBAL